# Challenges in Governance and Implementation of the Solid Waste Management Programs: Focus on Plastics

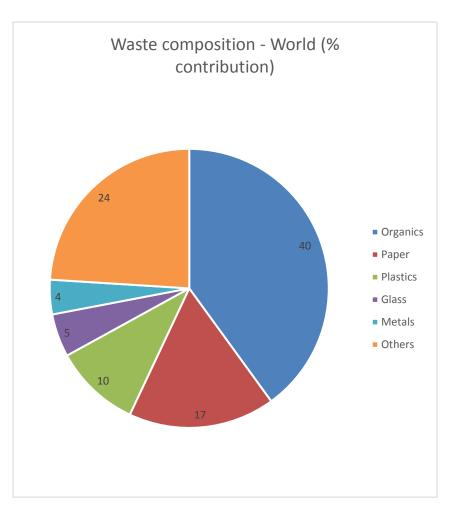
Agnes C. Rola
Member, Social Science Division, NAST
Regional Scientific Meetings-Visayas
Tacloban City
March 20, 2019

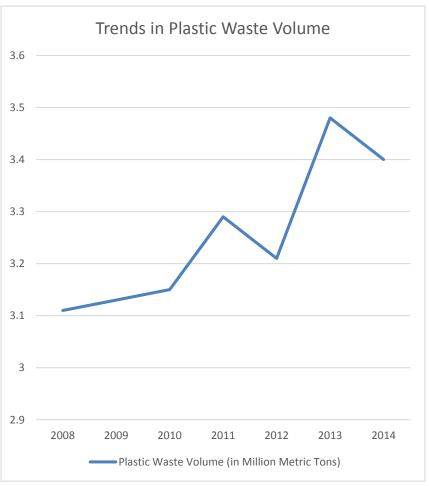
### Outline

- Trends in Plastic Pollution, Nature and Causes
- Laws on Plastic Pollution
  - -Other countries
- Philippines- Ecological Solid Waste Management Act-The RA 9003
- Challenges in RA 9003 implementation
- Institutional Innovations in Sustainable SWM

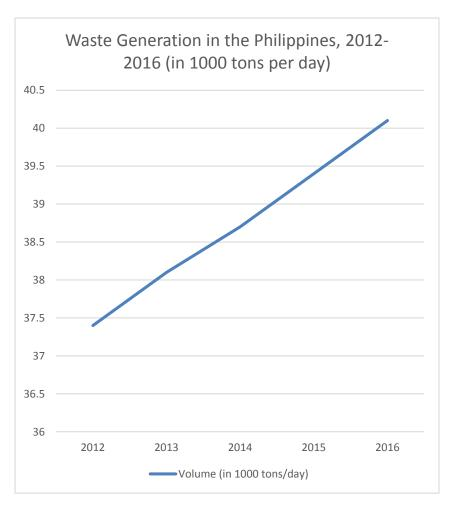
# TRENDS IN PLASTIC POLLUTION, NATURE AND CAUSES

## Trends in Plastics Volume and World Waste Composition (Source: Plastic Institute of Thailand)





# Waste Generation in the Philippines (Source: AAG Philippines)



Waste Volume, Philippines 2016 (in 1000 Metric Tons/day)

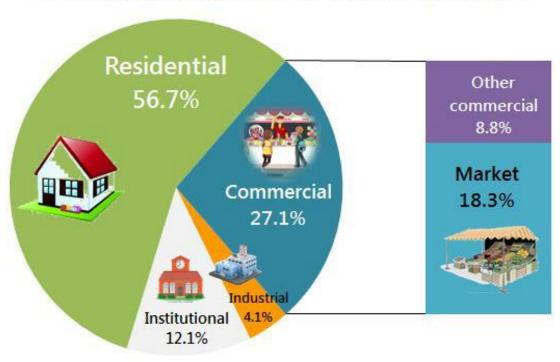
Highest		Least	
NCR	9.2	CAR	0.6
Region	4.4	Region	0.94
4A		13	
Region	3.8	ARRM	0.97
3			
		Region	0.97
		4B	

## Recyclable Wastes: Plastic Packaging Materials comprise around 38% (Source: AAG)

Location	Waste Generation Rate (Weighted Average 2010, in kg/capita/day)
Metro Manila	0.69
Metro Manila and some Highly Urbanized Cities (HUC)	0.69
Other cities and provincial capitals (excluding NCR/HUCs)	0.50
All LGUs excluding Metro Manila	0.34
Municipalities (cities and some capital towns excluded	0.31
Philippines	0.40

Figure 1.Sources of municipal solid waste in the Philippines, 2008-2013 (Source: EMB)

Percentage (%) contribution of the various sources of MSW



# Figure 2 Composition of municipal solid waste in the Philippines, 2008-2013 (Source: EMB)

Percentage (%) by weight of MSW fractions in the Philippines

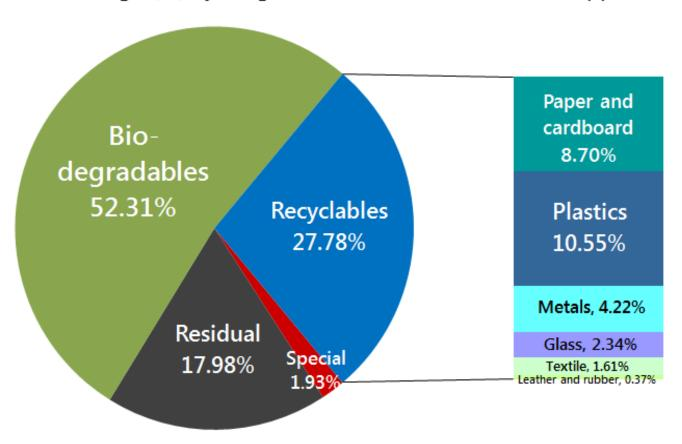
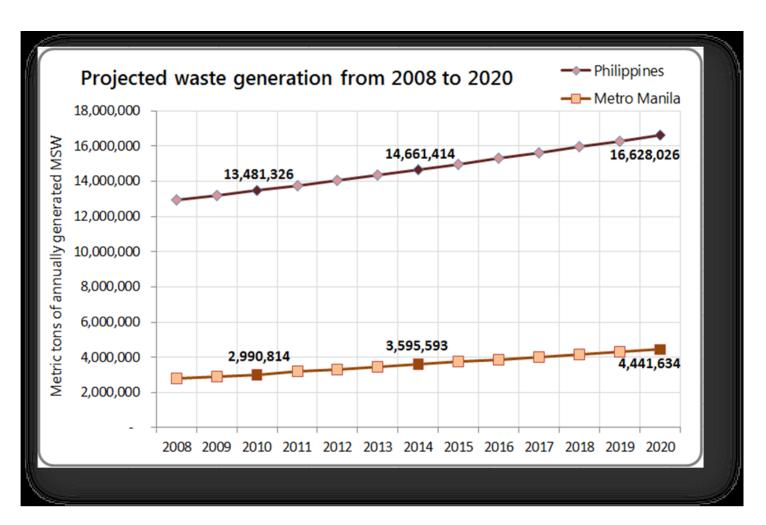


Figure 3. Projected waste generation 2008-2020 (metric tons per year, Source: EMB)



# Factors affecting increasing volume of Solid Waste

- Population Growth
- Urbanization
- "Sachet" Culture

World Bank (2012) estimates that solid waste in the Phil cities will increase by 165% to 77.78 tons/day from 29.3 tons per day by 2025, due to projected increase in population.

### The Sachet Culture

- Filipinos throw away 164 Million pieces of sachet packets daily or 59.8 billion sachets sold and discarded in the Philippines.
- Per capita use-591 pieces of sachet products a year, 174 plastic shopping bags.
- 57 million plastic bags are used daily (20.6 billion annually)

(Source: Global Alliance for Incinerator Alternatives, GAIA cited in CTalk, Philippine Star, March 13, 2019, p. 12)

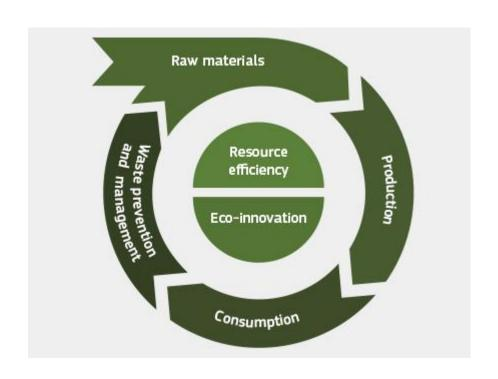
### LAWS ON PLASTIC POLLUTION

### Laws on Plastics in other countries

- India banned all forms of disposable plastics
- US EPA-Reduce, Reuse, Recycle
- EU agrees to slash single-use plastics

#### Green growth and circular economy-EU (Source: EU)

#### For EU, they can make things better!!



### Philippines RA 9003

 The passage of RA 9003 (or the Ecological Solid Waste Management Act) in 2001 is a landmark policy because of its integrated approach to solid waste management.

### Philippines RA 9003

 Solid waste management refers "to the systematic administration of activities which provide for segregation at source, segregated transportation, storage, transfer, processing, treatment, and disposal of solid waste and all other waste management activities which do not harm the environment." (RA 9003, Art 2.Sec.3, 1).

### Salient provisions of RA 9003

- Provides for the mandatory segregation of waste at the household level with collection vehicles having the appropriate compartments for the sorted wastes;
- Mandates the establishment of recycling centers (MRFs) at every barangay nationwide
- Requires the preparation of 10-year solid waste management plans by all local government units
- allows for the creation of a municipal and a provincial solid waste management board with corresponding functions.

### **Institutional Mechanisms**

Governing Board	Members	Responsibility		
National Solid Waste	14 members from	1)Prepare the national solid waste management		
Management	government; 3	framework,		
Commission (Office	from private	2)Approve local solid waste management plans,		
of the President)	sector; DENR is	3)Review and monitor the implementation of local		
	chair	solid waste management plans,		
	!	4)Manage the Solid Waste Management Fund,		
		among 20 other responsibilities		
National Ecology	Headed by EMB	1)Facilitate training and education in integrated		
Center	Director and	ecological solid waste management;		
	composed of a	2)Establish and manage a solid waste management		
	pool of multi-	information data base, in coordination with the DTI		
	disciplinary, multi	and other concerned agencies;		
	sectoral experts.	3)Promote the development of a recycling market		
	!	through the establishment of a national recycling		
	!	network that will enhance the opportunity to		
		recycle		

### Institutional Mechanisms

Governing Board	Members	Responsibility
Governing Board Provincial Solid Waste Management Board	All the mayors of its component cities and municipalities; reps of government and non government agencies (Iloilo case-> 50 members)	1)Develop a provincial solid waste management plan from the submitted solid waste management plans of the respective city and municipal solid waste management boards  2)Provide the necessary logistical and operational support to its component cities and municipalities
		3)Oversee the implementation of the Provincial Solid Waste Management Plant, among 12 responsibilities

### Institutional Mechanisms

Governing Board	Members	Responsibility
City and	Composed of	1)Develop the City or Municipal Solid Waste
Municipal Solid	the city or	Management Plan
Waste	municipal	2)Monitor the implementation of the City or
Management	mayor as head	Municipal Solid Waste Management Plan
Board	and 7	
	representatives	3)Adopt specific revenue-generating measures
	from public and	to promote the viability of its Solid Waste
	private sector	Management Plan, among 12 other
		responsibilities
Barangay SWM		Tasked to formulate SWM programs consistent
committee		with the City/municipal SWM plans to
(Senate Economic		segregate and collect biodegradable,
Planning Office		compostable, re -usable wastes, and to
(SEPO 2017)		establish an MRF.

### Score card in the local level Implementation of RA 9003

(Data Source: SEPO 2017)

Provision of RA 9003	Accomplishment		
Collection	85% in Metro Manila; about 40% outside MM		
Waste Disposal	Open dumping is still popular; controlled dumpsites and sanitary landfills are limited. LGUs with access to SLFs is below 15%		
Diversion and	31% of all barangays in the country have Materials		
Recovery	Recovery Facilities (MRFs).		
Local SWM	As of 2017, 68% have provincial boards,38% have		
boards	city/municipal boards; and 13% have barangay committees.		
Local SWM	As of Sept 2017, 1460 SWM plans were submitted		
plans	to the EMB as the NSWMC Secretariat, but only		
	318 SWM plans have been approved.		

# CHALLENGES IN RA 9003 IMPLEMENTATION

#### Challenges in RA 9003 Implementation

(SEPO 2017, Lizada and Ibabao, no date)

- 1. Capacity building- in understanding the provisions of the law, formulating SWM plans
- 2. Fund generation- technical assistance needed to access credit facilities and to connect to the private sector.
- 3. Too many members of the PSWMB- difficult to have a quorum, difficulty to agree on important policy decisions due to diverse group with different worldviews.
- 4. Unclear delineation of the various members in the provincial board
- 5. Lack of enforcement of ordinances

The case of Solid wastes in the Sta. Cruz River, Laguna

# INSTITUTIONAL INNOVATIONS IN SUSTAINABLE SWM

# A Protocol for Adaptive Collaborative Solid Waste Management

Building partnerships and assessment of initial conditions

Planning strategic actions

Developing SW management plan

Implementing an investment plan

- Identification of SW decisionmaking groups
- Creation of a technical working group (TWG)
- Review of local policies and existing management instruments

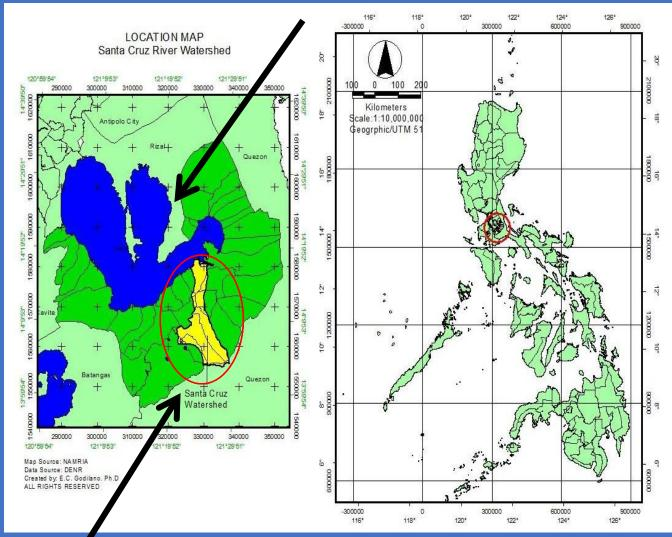
- Establishment
   of shared
   vision, mission,
   objectives and
   ground rules
   of the TWG
- Identification of appropriate management approach
- Application of participatory approach

- Put together the individual municipalities' prepared plans.
- Validation of data in the draft SW plan by the TWG members.
- Preparation of an investment plan based on prioritized common problem among municipalities.
- Implementation of the SW management plan through a developed investment plan
- Enactment of local laws to support the SW management plan

#### Laguna de Bay

#### **Involved the Major Stakeholders Actors**

- River council: Sta Cruz Integrated Management Association, Inc. (mostly from LGUs)
- 6 municipalities: Sta Cruz, Magdalena, Majayjay, Liliw, Rizal, Nagcarlan
- Laguna Lake Development Authority
- Provincial & Community: Environment & Natural Resources Offices
- Academe: UP Los Banos (facilitator)



Sta Cruz watershed – one of the 24 watersheds of Laguna de Bay; 18% of fresh water comes from hence there is a need to protect the watershed from pollutants

### Methodological Framework

Implementing an Investment Plan using Social Learning Approaches

Building
Partnerships with
Stakeholder Groups
& Assessment of
Water Management
Undertakings





Water Resource
Management Plan
Developing &
Investment Planning



Adaptive Collaborative Water Governance (ACWG) Protocol

David et al 2016

Developed ACWG in the absence of any formal mechanisms to guide the stakeholders in managing natural resources at the local level

- Conceptualized out of collaboration models
- Field tested in Sta Cruz
   Watershed, Laguna,
   Philippines
- Action research program 2012-2016

Served as guide on what activities to undertake

- Forums
- monthly meetings
- Training-workshop
- Seminars

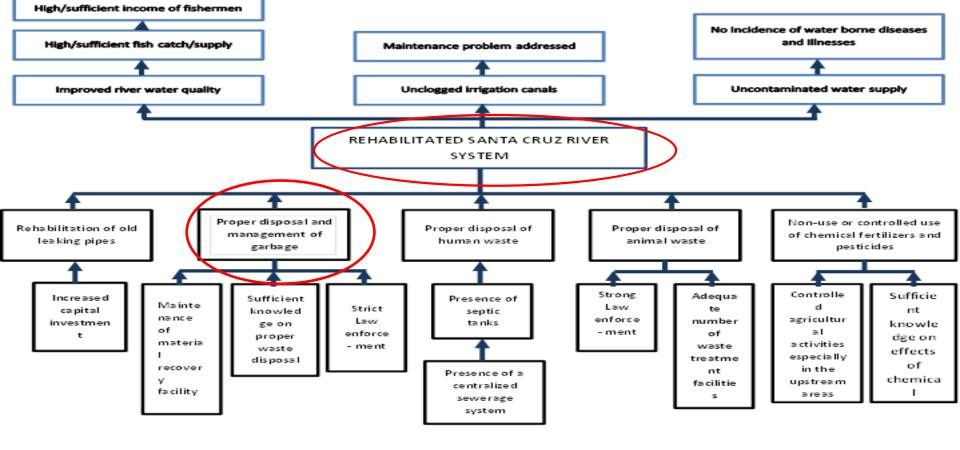
#### **Institution Building**

Conduct of Sta Cruz watershed stakeholders' forum in 2014

- Favorable starting condition
- Presented biophysical condition of watershed
- Varied issues discussed (administration, resource management, water access)
- Agreed to institutionalize a mechanism to address issues
- River council committed to serve as platform
- Presence of river council was attributed to the LLDA's previous program







Objective Tree - result of a training-workshop attended by 6 municipalities

Solid waste management problems prioritized in 2014

Collaboration continued to date to address problems

### Results from FGDs

- only 13 or 6.9% of total number of barangays of the Sta Cruz watershed have functional MRFs
- about 5 or 2.6% of the total number of barangays have non-functional MRFs.
- Liliw and Magdalena have not implemented the establishment of MRFs at the barangay level due to some reasons.
- Magdalena had not put up even a municipal MRF
- results validate the absence to little efforts done in implementing the law on SWM esp at barangays



### Activities

- River council monthly meetings continued with other stakeholders including UPLB
- Participation in meetings had been transparent
   & inclusive a rule
- River council continuously gaining knowledge about the watershed & its challenges – invite speakers



### Rules of Engagement

- Other rules
  - participation is voluntary but tried to keep municipalities' participation regularly
  - promote good practices of municipalities
     e.g. Rizal initiated working with cement
     company to lessen volume solid waste

### Developed Water Resource Management Plan, 2017 (Priority on Solid Waste Management)

Objectives	Measurable indicators	Means of verification	Important assumptions			
Goal: To rehabilitate the SCRW	Clean and safe water quality of the SCRW	Results of water sampling at strategic locations like in more populated areas near the river; ocular inspection i.e. no garbage found on rivers	External institutions (e.g. LLDA) will continuously monitor water quality at Sta Cruz (end of river)			
Purpose: Properly disposed and managed solid wastes	All the barangays of the six municipalities have practiced proper disposal and management of garbage by 2025	All barangays have ordinances on solid waste management that are reflective of actual community situation. Material recovery facilities are functional.	Communiti cooperate baran gays' managemer	WELCOME NEWLY-ELECTED BARANGAY		
Output 1: Strictly enforced laws and ordinances on solid waste management	Reduced volume of garbage at the barangay level by 20% Municipalities collected residual wastes only and volume reduced	Baseline data on garbage collected; data show volumes of solid wastes at decreasing rate	Monthly vo berangeys : decreasing	Complement of Age of Complement of Age of Complement of Age of Complement of Complemen	CIALS & GUESTS  And Continued Professional College  And Continued Continued College  A Public Affairs & Development  promoter St, 2018	
		Revised SWM ordinance which discusses an MRF system; report of volume of solid westes showing reducing retes by month	DILG inform results of c of MRF sys			3
Output 3: Educated communities on proper solid wastes disposal	No complaint received committed by sectors (e.g. plastics used in manufacturing	Physical cleanliness in vicinities (e.g. market, schools, rivers etc) is observed.	Complaints are verified			

- Developed plan as mechanism for effective polycentric governance – overlapping authority & responsibilities
- Implementation takes time relative time of political process e.g. endorsement of 1-water resource management plan for 1 watershed
- Incentives refers to outcomes of collaborative processes
- Output 3 activity Educated newly-appointed barangay officials on solid waste management in September 2018



### Determinants of successful solid waste management (using collaborative governance framework of Ansell and Gash 2007)

- favorable starting condition of cooperation
- committed river council
- river council's knowledge of the watershed
- stakeholders' attitudes regarding incentives
- clear ground rules
- process transparency
- face-to-face dialogues
- recognition of polycentric governance mechanisms
- inclusiveness

## Los Banos, Laguna: A special case of successful solid waste management

- Commitment by the local executive to clean the open pit
- Ordinance banning plastics in wet markets, supermarkets, malls to reduce plastics
- Implementing waste segregation at the household level
- Change of behaviour of household members in willingness to segregate
- Efficient collection of wastes by scheduling pick up of bio and non biodegradables
- Organic fertilizer production from bio-degradables
- Recycle whenever possible, non biodegradables
- Re use plastics whenever possible.
- Still, the sachet culture needs solution beyond the municipality.

### Conclusions

- Increasing volume of solid wastes, including plastics
- There are laws but must be implemented by building capacities at the local level and by providing necessary funds
- Sustainability of SWM plans' implementation depends on the commitment of the local institutions and households to change behaviour.

### Recommendations

☐ Institutional strengthening through the adaptive collaborative governance (ACG) is needed to sustain the solid waste management activities ☐ Solid waste management plan should be crafted in a participatory manner ☐ Focused on achieving incentives should keep spirit of collaboration always active ☐ Leadership an important factor for a committed river council ☐ Academe is an effective facilitator in an ACG approach

### References

- David, M.E., A.C. Rola and J.M. Pulhin. 2016. Development of a Protocol on Adaptive Collaborative Water Governance for Improved Santa Cruz Watershed Management in the Philippines. Ecosystems & Development Journal 6(2): 35-51. October 2016 ISSN 2012-3612.
- EMB. Solid waste . https://emb.gov.ph/wp-content/uploads/2018/09/3-Solid-Waste-1.8.pdf
- European Union (EU). Plastic Pollution: We can make things better. plastic waste fact sheet info graphics, pdf.
- Hannequart Jean-Pierre. 2004. Waste plastics recycling a good practices guide by and for local & regional authorities, Association of Cities and Regions for Recycling (ACRR), Brussels, Belgium.
- Lizada Joy C., Rhodella A. Ibabao. 2013. Building Resilience through Solid Waste Management: The Case of the Iloilo Province, Central Philippines, Paper presented during the 28<sup>th</sup> International Conference on Solid Waste Management Technology and Management, Philadelphia, USA, March 10 - 13, 2013.

### References

- Plastics Institute of Thailand. Thailand Plastic waste management and environmental challenges. thaiplastics.org/content\_attachment/attach/plastics\_waste.Accessed February 2019
- Republic Act 9003. Ecological Solid Waste Management Act of 2001. Republic of the Philippines.
- Senate Economic Planning Office (SEPO). Philippine Solid Wastes at a Glance, AG 17-01, Senate of the Philippines, November, 2017.
- US EPA. Facts and Figures about Materials, Waste and Recycling, inhttps://www.epa.gov/facts-and-figures-about-materials-waste-and-recycling/plastics-material-specific-data, Accessed February 2019.
- World Bank. No date. What a waste: A global review of solid waste management, Urban Development Knowledge papers. siteresources.worldbank.org/.../Resources/...1334852610766/Chap5.pdf ·